

# How to use the Skills Points System (SPS)

# **Doctoral College**

Researcher Development (PGR) spdsupport@qmul.ac.uk

# **Table of Contents**

Introduction	2
1. How to log in	4
2. Activities	4
2.1 Activities that are added automatically	4
2.2 Claiming other activities: categories and types	4
2.3 Activity Classes and Caps	7
3. Common examples	7
3.1. Core research knowledge or methods course	8
3.2 Conference attendance and giving presentations	9
3.3 Insessional English courses	11
APPENDIX A – Courses added automatically to SPS	12
Queen Mary Academy – Researcher Development	12
Queen Mary Academy – Education & Recognition (for researchers who teach)	14
School of Medicine and Dentistry only	15
Doctoral College	15
Careers	
Library	
Centre for Public Engagement	
Research Impact Team	
Marketing and Communications	
Joint Research Management Office	
Health and Safety	
IT Services (including E-Learning Unit)	19
APPENDIX B – Activities by Category, Type and Points (including caps)	
Conference attendance	
Course/event/ seminar attendance	
Ethical approval	
Funding/ Intellectual Property application	22
Giving presentations	
Meeting/club/reading group attendance	
Organising events/ seminars	
Outreach/public engagement	
Teaching	
Work placement/ internship	
Written publications	24

### Introduction

Every doctoral student is expected to take part in approximately **210 hours** of development activities over the course of their studies. This is the quantity of training advised by the <u>UK Research Councils</u>, and is roughly equal to two weeks training and development for each full-time year of study.

To help you keep a record of all the training and development activities you take part in during your doctorate, you will be automatically registered on a database called <u>Skills Points System (SPS)</u> soon after you enrol as a doctoral student at Queen Mary.

The SPS captures generic and discipline-specific developmental activities that doctoral students are involved in, through the allocation of points. Points are given for courses or workshops run by Researcher Development, Schools and Institutes, and external organisations. Points are also awarded for participation in other activities such as conference attendance, teaching and attending seminars. It is your responsibility to ensure that your training record is kept up to date.

### Key facts

- Points can be accrued at any time during your doctorate.
- Any activity that has helped to develop your research, skills or knowledge can be added. This includes training courses and workshops run by Researcher Development, Schools and Institutes, and external organisations.
- The only activities that cannot be claimed are things that are integral parts of the
  doctoral process (eg your research, meeting your supervisor, writing your 9-month
  report and thesis, mandatory Health & Safety training, etc) and courses run by
  Organisational and Professional Development.
- Most recurring activities (such as conference or seminar attendance and teaching)
  will have a maximum cap of points that can be gained, either per year or over the
  course of the degree.
- If students come to Queen Mary with significant prior development training (gained, for example, through previous employment), this training may be accredited, subject to approval by Researcher Development who will also determine the points allocated.
- Points gained are mapped against the four domains of the <u>Vitae Researcher</u>
   <u>Development Framework</u> (RDF) in order to assist students and supervisors in
   planning individual personal development with the assistance of the <u>Skills</u>
   <u>Assessment and Personal Development Plan</u>.

### How many points do I need to get?

Students are expected to accrue 210 points across the course of their doctorate. These points should be spread across all four domains, but there are a minimum number of points required in each domain:

Domain	Minimum number of points
Domain A: Knowledge and intellectual abilities	60
Domain B: Personal effectiveness	20
Domain C: Research governance and organisation	15
Domain D: Engagement, influence and impact	30

All Queen Mary doctoral students who log 210 hours of researcher development activities on the Skills Point System by the time they complete their doctorate will be awarded the <u>Queen Mary Diploma of Researcher Development</u> (Q-Dip) by the Doctoral College.

# Additional help

This guide provides step-by-step guidance on how to use the SPS. If you need any further help, please contact <a href="mailto:spdsupport@qmul.ac.uk">spdsupport@qmul.ac.uk</a>.

### 1. How to log in

The database is a web-based application which can be accessed from anywhere. The following are step by step instructions on how to get started on the database.

### To log in:

- a) Go to <a href="https://webapps2.is.qmul.ac.uk/sps">https://webapps2.is.qmul.ac.uk/sps</a>
- b) Enter your QM student username\* (eg abc123)
- c) Enter your QM student password\*

  \*Every student\*\* has one of these; it is what you use to log onto your email, but if you are unsure of yours, please contact IT Services: <a href="https://www.its.qmul.ac.uk">https://www.its.qmul.ac.uk</a>.
  - \*\*If you are a member of staff as well as a PGR student, you need to log into the SPS using your student network details and NOT your staff details.

You should be able to view your personal details, including your supervisors' details, Progress Summary and Activity Record.

There is also an option to "Print your record". Clicking on this will take you to a page with all your information on, ready to be printed.

### 2. Activities

### 2.1 Activities that are added automatically

**UPDATE November 2023** 

**CPD Training** is now live: <a href="https://cpd-training.qmul.ac.uk/">https://cpd-training.qmul.ac.uk/</a>. However, work is ongoing to fully implement the change to this new learning management system. Due to this, at present, only courses provided by the Doctoral College can be added automatically to your SPS record within 2 working weeks of attending a course.

All other course attendance has to be added manually by students. We aim to resolve any outstanding issues and launch an easier system by January 2024.

### 2.2 Claiming other activities: categories and types

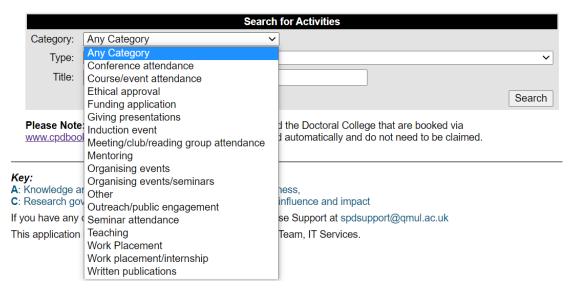
You may manually enter a claim for any other activity you have participated in. Any activity that has helped to develop your skills or knowledge can be added. The only exceptions are things that are integral parts of the doctoral process (e.g. your research, meeting your supervisor, writing your 9-month report and thesis, etc).

# How to claim an activity

- 1. Click on the "Claim new activity" button below your name on your homepage
- 2. Select a "Category" and/or "Type" or type a keyword in the Title box
- 3. Click "Search"

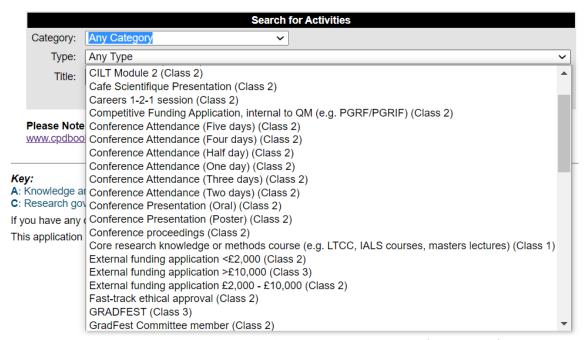
If you're searching by "Category", you'll see that activities are divided up into broad areas. Looking at this list will give you an idea of the kinds of activities you can claim points for:

### Claim an activity



If searching by "Type", you'll see a drop-down menu of **all** different activity types you can claim (this is a **long** list, so it's usually best to first select a category, which will narrow down the activity types to just the ones that are relevant to your chosen category):

### Claim an activity



Let's see an example of how to make a claim for **Research seminar/meeting attendance**. This type refers to attending research seminars or meetings, in which another researcher talks about their academic research. These are given 0.5 points per hour in domain A.

**Anything else that might be referred to as a seminar** (eg transferable skills training) should be claimed under the most appropriate activity type in the Categories "Course/event/seminar attendance" or "Meeting/club/reading group attendance".

# Note that supervision meetings are NOT claimable as they are an integral part of the doctoral process.

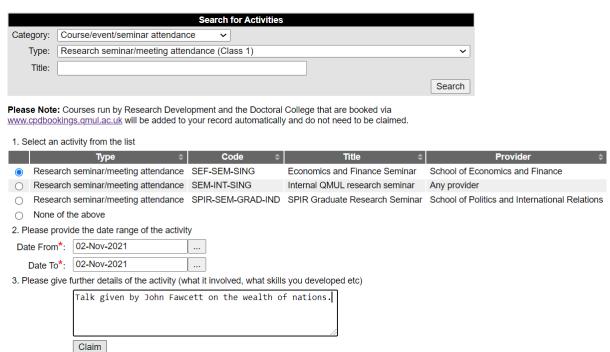
To claim points for attending a research seminar/meeting:

- 1. Narrow down the Category to "Course/event/seminar attendance".
- 2. Select "Research seminar/meeting attendance" from the Type drop-down menu.
- 3. Click 'Search'

There are two different kinds of results the search will return:

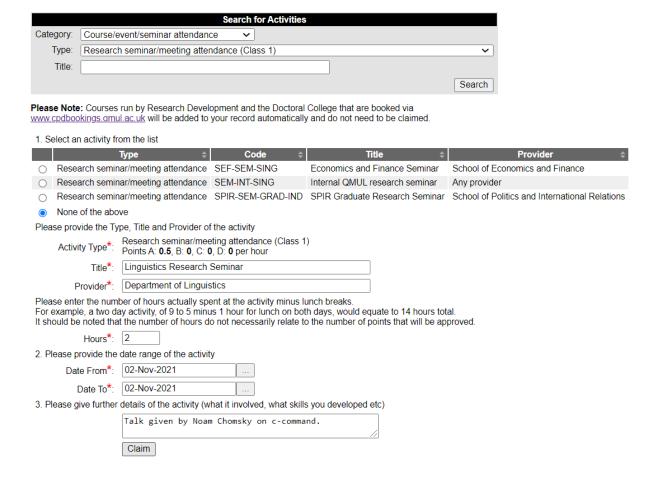
### Option 1:

Some activities will already be listed on the system; for example, if your School/Institute has provided the information. In this case (which is unlikely!), the search returns the activity you are looking. You just need to select the activity from the list (in the example below, this is "Economics and Finance Seminar"), enter the dates of the activity, give any optional additional information (eg what it involved) and click on the "Claim" button. The activity should now appear in your activity record. Example:



### Option 2:

Your activity is not in the system (which will be the case **most of the time**). You need to select "None of the above" from the bottom of the list and complete the required information (only things with the red asterisk are mandatory fields). If you are claiming a series of seminars/meetings (eg running over a semester), then you need to give the date range (eg 1 Sep 2021-15 Dec 2021) and the total duration in hours. Then click on the "Claim" button. Example:



### 2.3 Activity Classes and Caps

You will have seen in the last examples that activity types are listed as Class 1 or 2.

**Class 1:** points are given per hour, eg statistics training, teaching, public engagement. You will be asked to enter the length of time you spent on that activity.

**Class 2:** there is a fixed number of points for that activity, eg attending conferences, presentations, publishing.

One of the underlying aims of the Skills Points System is to ensure that research students graduate with a wide variety of skills that will be useful to them in an academic or non-academic environment. Therefore, for most activities that you might undertake on a regular basis (eg attending seminars, teaching) we have put a limit, a **cap**, on the number of points that can be gained in order to encourage you to do a wide range of training and development activities.

To see a full list of categories and types of activities with points and caps, please look at <u>Appendix B</u> below.

# 3. Common examples

### 3.1. Core research knowledge or methods course

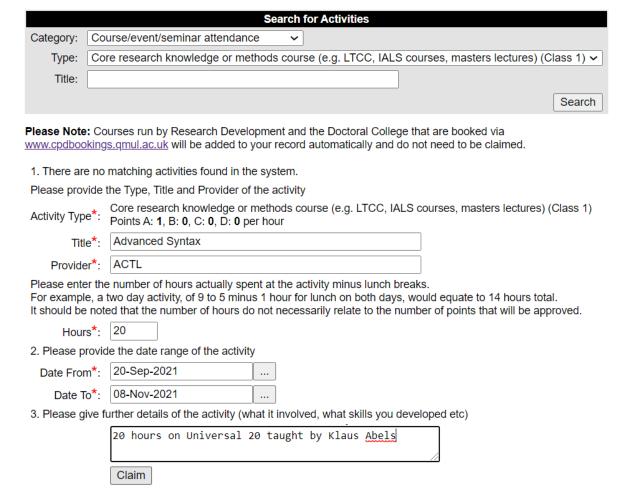
Any taught courses to do with your subject or research methods (eg Masters lectures, LTCC courses, IALS courses, research methods courses, etc) should be claimed as "Core research knowledge or methods course". These are awarded 1 point per hour in domain A.

To claim points:

- 1. Click on the "Claim new activity" button on your homepage
- 2. Select "Course/event/seminar attendance" from the Category list
- 3. From the Type drop-down menu, select "Core research knowledge or methods course"
- 4. Click "Search"

If the search results list the activity you're looking for, select the activity, give the dates and click the "Claim" button.

If the activity isn't listed, scroll down the list of results, select "None of the above" and provide the required information before clicking the "Claim" button. For example:



The activity should now appear on your record:



As this is a Class 1 activity, this means that points will be calculated by the system based on the total hours you provided when logging this activity. To see how many points, you were awarded for the activity, click on the title of the activity in your Activity Record (in this example, "Advanced Syntax"). This should open a new page that displays how many points were added and in which domain:

# **View Activity**

Title: Advanced Syntax

Provider: ACTL

Web Address:

Date: 20-Sep-2021 to 08-Oct-2021

Type: Core research knowledge or methods course (e.g. LTCC, IALS courses, masters lectures)

Hours: 20.0

A B C D Total

Points: 20.0 0.0 0.0 20.0

Reason:

Status: Approved

by:

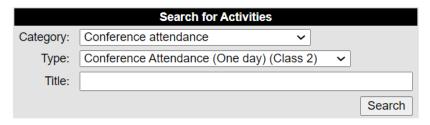
on: 27-Oct-2021 17:50

### 3.2 Conference attendance and giving presentations

Points for conference **attendance** are allocated per event, rather than hour. To claim:

- 1. Click on the "Claim new activity" button on your homepage
- 2. From the Category drop-down menu, select "Conference attendance"
- 3. Select the most appropriate Type of conference attendance from the drop-down menu (eg half-day, one day, etc). The points will be adjusted automatically depending on the duration of the conference type you select.
- 4. Click "Search"

Give the required details (eg name of conference, dates) and click on the "Claim" button. The activity should now appear on your record. Example:



**Please Note:** Courses run by Research Development and the Doctoral College that are booked via <a href="https://www.cpdbookings.qmul.ac.uk">www.cpdbookings.qmul.ac.uk</a> will be added to your record automatically and do not need to be claimed.

1. There are no matching activities found in the system.

Please provide the Type, Title and Provider of the activity

Conference Attendance (One day) (Class 2)

Points A: 3, B: 2, C: 0, D: 0 per activity

Title\*: DGfS 2021

Provider\*: Universitat Konstanz

2. Please provide the date range of the activity

Date From\*: 03-Nov-2021 ...

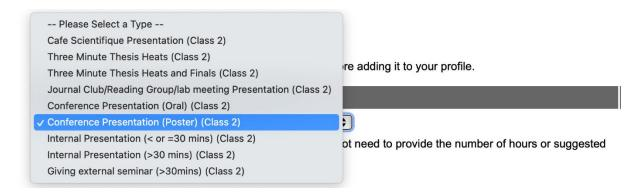
Date To\*: 03-Nov-2021 ...

3. Please give further details of the activity (what it involved, what skills you developed etc)

Claim

If you attended a conference and presented at the same conference, then you should make **two separate claims**: one for attending and one for presenting. To claim points for giving a presentation:

- 1. Click on the "Claim new activity" button on your homepage
- 2. From the Category drop-down menu, select "Giving presentations"
- 3. From the Type drop-down menu, select the most appropriate type of presentation. For example, if you presented a poster at a conference, then select "Conference Presentation (Poster)"
- 4. Click "Search"



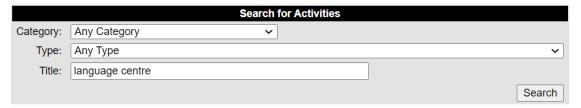
Give the required details (eg title of your presentation, name of conference, dates) and click on the "Claim" button. The activity should now appear on your record.

### 3.3 Insessional English courses

If you have attended an Insessional English course run by the <u>Language Centre</u>, you may claim points as long as you attended all (or nearly all) of a module:

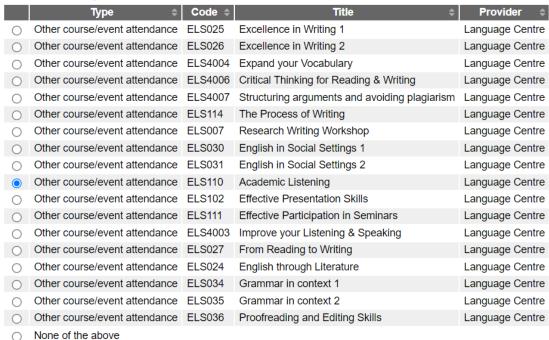
- 1. Click on the "Claim new activity" button on your homepage
- 2. Type "Language Centre" in the Title box
- Click "Search"

You should see a list of all the Insessional courses:



**Please Note:** Courses run by Research Development and the Doctoral College that are booked via <a href="https://www.cpdbookings.qmul.ac.uk">www.cpdbookings.qmul.ac.uk</a> will be added to your record automatically and do not need to be claimed.

1. Select an activity from the list



Select the course you attended, provide the date range and click on the "Claim" button. The activity should now appear on your record.

### **APPENDIX A - Courses added automatically to SPS**

The following courses/events are suitable for doctoral students and are automatically added to your record on the Skills Points System (SPS), as long as you **follow the steps below:** 

Visit the tab My Account on the QMUL CPD Booking System and check that the following details are correct:

- 1. Your Role is listed as 'PhD student'
- 2. Full name
- 3. Student number (9-digit number at the front of your ID card)
- 4. QMUL email address

NB: It can take between 2-3 weeks after attending a course before it appears on your SPS record.

The list below includes courses and events from different Queen Mary providers, which are booked through the <u>CPD booking system</u>. Please note that courses run by the Professional Development team do not accrue points (see FAQs under <u>Help</u> on the SPS).

Any activities or courses NOT listed here, must be added manually – please section 2.2 above.

**Queen Mary Academy - Researcher Development** 

Code	Course/Event Title	Α	В	С	D	Total
PHD-QMA-001	Reading Strategically and Analytically	3	0	0	0	3
PHD-QMA-002	Crafting Your Literature Review	1	0.5	0	1.5	3
PHD-QMA-003	Postgraduate Funding: Considering the Alternatives	0	0	2	0	2
PHD-QMA-100	Critical Thinking	3	0	0	0	3
PHD-QMA-101	Making the Most of Your First Academic Conference	0	2	0	1	3
PHD-QMA-103	Behind the mystique: what academic writing is, and how to get better at it	0	1	0	2	3
PHD-QMA-104	Getting Started with your PhD	0	1	1	1	3
PHD-QMA-105	Working with your Supervisor	0	2	0	1	3

	1	1	1		
Presenting Your Research to an Audience (Workshop)	0	1.5	0	1.5	3
Presenting Your Research to an Audience (Practicum)	0	1.5	0	1.5	3
Preparing for Your Viva	0	0	1	2	3
Writing Your Thesis	1	0	1	2	4
So you want to do a postdoc?	0	3	0	0	3
Three Minute Thesis (3MT) Final	0	1	0	0	1
Condensing your research into 3 minutes: 3MT Information Session	0	0	0	1.5	1.5
Condensing your research into 3 minutes practicum	0	0	0	2	2
3MT finalist training	0	0	0	3	3
Navigating Change and uncertainty	0	2	1	0	3
Stress Resilience and Strengths	0	3	0	0	3
Assertive Communication Skills for Researchers	0	2.5	0.5	1	4
Speed-Reading for Researchers	0	3	0	0	3
Mindmapping for Researchers	1	2	0	0	3
Academic Peer Review	1	0	1	1	3
Stagecraft and Voice for Research Presentations	0	1.5	0	1.5	3
Let's Write! Online Writing Retreats (half day)	0	1	0.5	0.5	2
Let's Write! Online Writing Retreats (full day)	0	2	1	1	4
Managing your time and workload effectively in a research environment	0	2	1	0	3
Project Management for Researchers	0	3	3	0	6
Creative Thinking for Researchers	1.5	0.5	0	0	2
Negotiation Skills for Researchers	0	2	0.5	1.5	4
Finding Research Funding, including small grants and travel funds	0	0	2	0	2
Building confidence as a researcher through embodied practices	0	2	0	1	3
Story-telling skills for engaging an audience with your research	1	0	0	2	3
Introduction to Statistics and R	19.5	0	0	0	19.5
Introduction to Statistical Methods using R	19.5	0	0	0	19.5
	Presenting Your Research to an Audience (Practicum)  Preparing for Your Viva  Writing Your Thesis  So you want to do a postdoc?  Three Minute Thesis (3MT) Final  Condensing your research into 3 minutes: 3MT Information Session  Condensing your research into 3 minutes practicum  3MT finalist training  Navigating Change and uncertainty  Stress Resilience and Strengths  Assertive Communication Skills for Researchers  Speed-Reading for Researchers  Mindmapping for Researchers  Mindmapping for Researchers  Academic Peer Review  Stagecraft and Voice for Research Presentations  Let's Write! Online Writing Retreats (full day)  Managing your time and workload effectively in a research environment  Project Management for Researchers  Creative Thinking for Researchers  Negotiation Skills for Researchers  Finding Research Funding, including small grants and travel funds  Building confidence as a researcher through embodied practices  Story-telling skills for engaging an audience with your research  Introduction to Statistics and R	Presenting Your Research to an Audience (Practicum)  Preparing for Your Viva  0 Writing Your Thesis  1 So you want to do a postdoc?  Three Minute Thesis (3MT) Final  0 Condensing your research into 3 minutes: 3MT Information Session  Condensing your research into 3 minutes practicum  3MT finalist training  0 Navigating Change and uncertainty  0 Stress Resilience and Strengths  0 Assertive Communication Skills for Researchers  0 Mindmapping for Researchers  0 Mindmapping for Researchers  1 Academic Peer Review  1 Stagecraft and Voice for Research Presentations  0 Let's Write! Online Writing Retreats (half day)  0 Let's Write! Online Writing Retreats (full day)  Managing your time and workload effectively in a research environment  0 Project Management for Researchers  1.5 Negotiation Skills for Researchers  0 Erinding Research Funding, including small grants and travel funds  Building confidence as a researcher through embodied practices  0 Story-telling skills for engaging an audience with your research  1 Introduction to Statistics and R	Presenting Your Research to an Audience (Practicum)  Preparing for Your Viva  0 0 0 Writing Your Thesis 1 0 So you want to do a postdoc? 0 3 Three Minute Thesis (3MT) Final 0 1 Condensing your research into 3 minutes: 3MT Information Session 0 0 Condensing your research into 3 minutes practicum 0 0 3MT finalist training 0 0 Navigating Change and uncertainty 0 2 Stress Resilience and Strengths 0 3 Assertive Communication Skills for Researchers 0 2.5 Speed-Reading for Researchers 0 3 Mindmapping for Researchers 1 2 Academic Peer Review 1 Cademic Peer Review 1 Let's Write! Online Writing Retreats (half day) Let's Write! Online Writing Retreats (full day) Managing your time and workload effectively in a research environment 0 2 Project Management for Researchers 0 3 Creative Thinking for Researchers 1.5 Negotiation Skills for Researchers 0 2 Story-telling skills for engaging an audience with your research 1 0 Introduction to Statistics and R	Presenting Your Research to an Audience (Practicum)  Preparing for Your Viva  0 0 1  Writing Your Thesis  1 0 1  So you want to do a postdoc?  0 3 0  Three Minute Thesis (3MT) Final  0 1 0  Condensing your research into 3 minutes: 3MT Information Session  0 0 0  Condensing your research into 3 minutes practicum  0 0 0  3MT finalist training  0 0 0  Navigating Change and uncertainty  0 2 1  Stress Resilience and Strengths  0 3 0  Assertive Communication Skills for Researchers  0 3 0  Mindmapping for Researchers  0 3 0  Mindmapping for Researchers  1 2 0  Academic Peer Review  1 0 1  Stagecraft and Voice for Research Presentations  0 1.5 0  Let's Write! Online Writing Retreats (full day)  Managing your time and workload effectively in a research environment  0 2 1  Project Management for Researchers  1.5 0.5  Negotiation Skills for Researchers  0 2 0.5  Finding Research Funding, including small grants and travel funds  0 0 2  Story-telling skills for engaging an audience with your research  1 0 0  Introduction to Statistics and R	Presenting Your Research to an Audience (Practicum)         0         1.5         0         1.5           Preparing for Your Viva         0         0         1         2           Writing Your Thesis         1         0         1         2           So you want to do a postdoc?         0         3         0         0           Three Minute Thesis (3MT) Final         0         1         0         0           Condensing your research into 3 minutes: 3MT Information Session         0         0         0         1.5           Condensing your research into 3 minutes practicum         0         0         0         0         2           3MT finalist training         0         0         0         0         2         1         0           3MT finalist training         0         0         0         2         1         0         0         2         1         0         0         2         1         0         0         3         0         0         2         1         0         2         1         0         0         3         0         0         2         1         0         0         2         1         0         2         1         1

RD-QMA-024	Fundamentals of Data Visualisation	3	0	0	3	6
RD-QMA-031	LATeX Tutorial for Beginners	2	0	0	0	2
RD-QMA-032	LaTeX for Writing your Thesis	2.5	0	0	0	2.5
RD-QMA-034	Planning and Writing Research Proposals (for HSS Researchers)	0	0	3	0	3
RD-QMA-036	Practical techniques for managing stress as a Researcher	0	1.5	0	0	1.5
RD-QMA-102	Making a Poster Presentation	0	0	0	3	3
RD-QMA-301	Planning for an academic career (For PhDs and Postdocs)	0	2.5	0	0	2.5
RS-QMA-200	Are YOU fellowship-ready? (contact the tutor for permission to attend)	0	2	0	1	3

Queen Mary Academy - <u>Education & Recognition</u> (for researchers who teach)

Code	Course/Event Title	A	В	С	D	Total
QMACV01	Interactivity in online teaching (online)	0	0.5	0	0.5	1
QMACV02	Interactivity in asynchronous teaching and learning (Online)	0	0.5	0	0.5	1
QMAEL01	Student Engagement Online	0	0	0	1	1
QMAEL02	Employability and graduate attributes	0	1	0	0	1
QMAEL03	Effective Feedback	0	0.5	0	1	1.5
QMAEL04	Enhancing Assessment Design	0	0.5	0	1	1.5
QMAEL05	Introduction to Curriculum Design	0	0.5	0	1	1.5
QMAEL07	Reflective practice to enhance teaching	0	0.5	0	0.5	1
QMAEL08	Action research for professional learning	0.5	0	0	0.5	1
QMAEL12	Embedding Sustainability in the Curriculum	0	0.5	0.5	0.5	1.5
QMAMBCC	Managing Bold and Challenging Conversations with Taught Students	0	1	0	1.5	2.5
QMAMM01	Mixed-Mode Learning Workshop	0	0	0	1	1
QMAMM02	Mixed-Mode Education Workshop	0	0.5	0	0.5	1
QMATYFS01	Teach Your First Session	0	2	0	2	4
QMATYFS03	Teach Your First Session (SE)	0	2	0	2	4
QMATYFS04	Teach Your First Session (SMD)	0	2	0	2	4

**School of Medicine and Dentistry** *only* 

Code	Course/Event Title	A	В	С	D	Total
PBL101	PBL Facilitator Training	0	1	0	1	2

# **Doctoral College**

Code	Course/Event Title	Α	В	С	D	Total
DC100	PhD Induction	0	2	3	2	7
DC100-WEB	PhD Induction Remote Session	0	1	1	1	3
DC101	1st year PGR day: Maximising the Impact of Conferences and Networking	0	1	0	1	2
DC102	International PhD Student Welcome	0	1	1	1	3
DC103	Medicine and Dentistry Library Introduction and Tour	0	0	1	0	1
DC104	Year 1 PGR Induction - Welcome to Queen Mary	0	0	0.5	0	0.5
DC105	Year 1 PGR Induction - The PGR Process	0	0	2.5	0	2.5
DC106	Year 1 PGR Induction - Opportunities for Development	0	1.5	0	0	1.5
DC107	Year 1 PGR Induction - Welfare and Support for PGR Students	0	1.5	0	0	1.5
DC108	Year 1 PGR Induction - Getting to know you – building a remote PhD community	0	0	0	1.5	1.5
DC109	1st year PGR day: Your PGR journey: getting the best start	0	2	0	0	2
DC110	Year 1 PGR Induction – Getting to Know You -Networking Fair	0	0.5	0	0.5	1
DC200	2nd Year PhD Cohort day: Understanding the impact of your research	1	0	1	1	3
DC200CW	2nd Year Cohort Day Coursework	2	0	0	8	10
DC203	PhD show off training	0	2	0	2	4
DC204	2nd Year PhD Cohort day: Wellbeing Session - Keeping up the Momentum	0	2	0.5	0	2.5
DC300	3rd Year PGR Cohort Day - Employability	0	1	0	1	2
DC301	3rd Year PGR Cohort Day - Crossing the finishing line	0	1	1	0.5	2.5
DC302	3rd Year PGR Cohort Day - Networking Brunch	0	0.5	0	0.5	1
DC501	Writing support for QMUL PhD students	0.5	0	0	0.5	1
DC600	PGTips	0	0.5	0	0.5	1

### **Careers**

Code	Course/Event Title	A	В	С	D	Total
RD-RC-001	Networking for Introverts	0	1	0	2	3
RD-RC-002	Strategic Job Hunting for Researchers (Humanities and Social Sciences)	0	2	0	0	2
RD-RC-003	Enterprise/Commercial Awareness	0	0.5	0	1	1.5
RD-RC-004	Strategic job hunting for researchers (STEM)	0	2	0	0	2
RD-RC-005	CVs and applications for Academic Jobs	0	2.5	0	0	2.5
RD-RC-007	LinkedIn secrets for researchers - review your profile and generate job options	0	3	0	0	3
RD-RC-008	CVs and Applications for Jobs Outside Academia	0	2.5	0	0	2.5
RD-RC-009a	Career options for roles beyond academia (STEM)	0	3	0	0	3
RD-RC-009b	Career options for roles beyond academia (HSS)	0	3	0	0	3

# **Library**

Code	Course/Event Title	A	В	С	D	Total
LT002	Access Library resources online	1	0	0	0	1
LT003	Explore Library Search	0.5	0	0	0	0.5
LT005	Hour of Code	1.5	0	0	0	1.5
LT007	Knovel - Engineering Data and Technical References	1	0	0	0	1
PHD-LIB-009	PubMed	0.5	0	0	0	0.5
RD-LIB-001	How to find Open Science	0.5	0	0	0	0.5
RD-LIB-002	Copyright for Researchers	0	0	3	0	3
RD-LIB-003	Endnote for Medicine and Dentistry	2	0	0	0	2
RD-LIB-004	How to use Endnote for Humanities	2	0	0	0	2
RD-LIB-005	Endnote vs Mendeley	0.5	0	0	0	0.5
RD-LIB-006	How to search for non-UK theses	0.5	0	0	0	0.5
RD-LIB-007	How to use Endnote for Science and Engineering	2	0	0	0	2
RD-LIB-008	Research it!: Information research skills for Science and Engineering	2	0	0	0	2

RD-LIB-009	Research it! Information Research Skills for Medicine & Dentistry	2	0	0	0	2
RD-LIB-010	SAGE Research Methods	0.5	0	0	0	0.5
RD-LIB-011	SciFinder	2	0	0	0	2
RD-LIB-012	Scopus	0.5	0	0	0	0.5
RD-LIB-013	Let's search it! Discover High-quality Resources for Science and Engineering Research	2	0	0	0	2
RD-LIB-014	Let's Search it! Advanced search skills for Medicine and Dentistry	2	0	0	0	2
RD-LIB-015	Mendeley It! Using Mendeley to manage your references	2	0	0	0	2
RD-LIB-017	Visualise it! Your research in focus	2	0	0	0	2
RD-LIB-018	Web of Science	0.5	0	0	0	0.5
RD-LIB-020	Introduction to EndNote Online for Faculty of Humanities and Social Sciences	1	0	0	0	1
RD600	Elements: Introduction & adding your publications	1	0	1	0	2

**Centre for Public Engagement** 

Code	Course/Event Title	А	В	С	D	Total
RD-PE-001	Introduction to working with communities	0	0	0	2	2
RD-PE-002	Introduction to engaging with policymakers	0	0	0	2	2
RD-PE-003	Introduction to Engaging with Schools and Families	0	0	0	2	2
RD-PE-004	Introduction to evaluating public engagement	0	0	0	2.5	2.5
RD-PE-005	Public Engagement Masterclass	0	0	0	3.5	3.5
RD-PE-006	Introduction to involving patients in your work	0	0	0	2	2
RD-PE-008	Hands on engagement: taking research to events and festivals	0	0	0	2	2

**Research Impact Team** 

Code	Course/Event Title	Α	В	С	D	Total
RI002	Research Impact Advice Drop-in	0	0	0	1	1
RI003	Introduction to Impact Acceleration Accounts	0	0	0	1	1
RI004	Introduction to Impact	0	0	0	1	1

RI005	Embedding Impact into UKRI Bids - Online Webinar	0	0	0	2	2
RI006	Evaluating and evidencing impact	0	0	0	3	3
RI007	Research Impact for PhD students	0	0	0	3	3
RI009	Bench to Market	0	0	0	2	2
RI010	Social Enterprise	0	0	0	1.5	1.5
RI011	Generating Policy Impact	0	0	0	1.5	1.5

# **Marketing and Communications**

Code	Course/Event Title	Α	В	С	D	Total
RD-MC-001	Introduction to Marketing and Comms (QMUL Media Training)	0	1	0	1.5	2.5
RD-MC-002	How to promote your research to the media	0.5	1	0	1	2.5
RS-MC-001	How to write an opinion piece and get published	0	1	0	1.5	2.5

# **Joint Research Management Office**

Code	Course/Event Title	А	В	С	D	Total
GCP 011	Governance Training Course - Study Set Up	2	0	4	0	6
GCP 011A	Governance Training Course - Study Set Up split over two sessions	2	0	4	0	6
GCP 012	Governance Training Course - Managing a Study	2	0	4	0	6
GCP 012A	Governance Training Course - Managing a Study split over two sessions	2	0	4	0	6
GCP 013	Governance Training Course - Data management and databases	2	0	4	0	6
GCP 013A	Governance Training Course - Data management and databases split over two sessions	2	0	4	0	6
GCP 014	Human Tissue Act and the Implications for Research	0	0	1	0	1
GCP001	Good Clinical Practice for Lab staff	2	0	5	0	7
GCP002	Good Clinical Practice (GCP) - Full course	2	0	5	0	7
GCP002A	Good Clinical Practice GCP Full course Split over two half days	2	0	5	0	7
GCP003	Good Clinical Practice (GCP) Refresher	0	0	2	0	2
GCP004	Research Governance Framework Course	0	0	4	0	4

GCP008	Good Practice for Research studies	0	0	2	0	2
GCP008A	Good Clinical Practice for non-CTIMP research	0	0	4.5	0	4.5
GCP008B	Good Clinical Practice for non-CTIMP research split over two half days	2	0	4	0	6
GCP009	Good Practice for Interventional studies	0	0	4.5	0	4.5
RD-JRMO-101	Planning and Managing your Ethical Research Project	0	0	2.5	0	2.5

# **Health and Safety**

Code	Course/Event Title	A	В	С	D	Total
EAF001	Environmental Sustainability Skills for the Workforce	0	0	6	0	6
HS005	Hazardous Substance Risk Assessment (COSHH)	0	0	3	0	3
HS006	Working Safely with Ionising Radiation	0	0	3	0	3
HS017	Off-site and Fieldwork Risk Assessment	0	0	2.5	0	2.5
HS019	Containment Level 3 Principles and Practices	0	0	6	0	6
HS020	Working Safely with Biological Hazards	0	0	3	0	3
HS024	Safe Management of Laboratory Hazardous Waste	0	0	2	0	2
HS025	GM & Biosafety for Clinical Trials Staff	0	0	2	0	2
HS026	Decontamination and Sterilisation	0	0	2	0	2
HS028	Selection of Laboratory Personal Protective Equipment (PPE)	0	0	2	0	2
HS029	GM Risk Assessment and Notification	0	0	2	0	2
HS030	Refresher Biological and GM Safety	0	0	1.5	0	1.5
HS042	First Aid for Laboratory Workers	0	0	4	0	4

# IT Services (including <u>E-Learning Unit</u>)

Code	Course/Event Title	Α	В	С	D	Total
ELU001	Getting Started With QMplus	0	0	0	2	2
ELU003	Getting Started with Q-Review: recording your lecture and getting it online	0	0	0	1.5	1.5
ELU004	Designing Quizzes in QMplus	0	0	0	2	2

ELU008	Getting started with video in teaching with QMplus Media	0	0	0	2	2
ELU009	E-portfolios, group work and networking with QMplus Hub	0	0	0	2	2
ELU010	QMplus Administration	0	0	0	1	1
ELUBES	Bespoke e-learning development session	0	0	0	2	2
ELUCV01	Getting Started with QMplus (online)	0	0	0	1.5	1.5
ELUCV010	Advanced Blackboard Collaborate (online)	0	0.5	0	0.5	1
ELUCV011	Analytics on Student Engagement	0	0	0	1	1
ELUCV013	An Overview of Zoom	0	0	0.5	0.5	1
ELUCV014	An Overview of MS Teams	0	0	0.5	0.5	1
ELUCV015	A comparison of Zoom, MS Teams and Collaborate functionality	0	0	0.5	0.5	1
ELUCV03	Run webinars with Blackboard Collaborate (online)	0	0	0	1	1
ELUCV04	Online grading and feedback with the QMplus assignment (online)	0	0	0	1	1
ELUCV05	QMplus Quizzes (online)	0	0	0	1	1
ELUCV06	An Introduction to Forums (online)	0	0.5	0	0.5	1
ELUCV07	Recording Yourself (online)	0	0	0	1	1
ELUCV08	Advanced QMplus Quizzes (online)	0	0.5	0	0.5	1
IT001	SharePoint End User	3	0	0	0	3
IT002	SharePoint Site Owner	3	0	0	0	3
IT007	SharePoint Focus Sessions	1	0	0	0	1

# **APPENDIX B - Activities by Category, Type and Points (including caps)**

Class 1: Points are awarded per hour Class 2: Points are awarded per event

Category	Туре	Class	Α	В	С	D	Total	Сар
	Conference Attendance (Five days)	2	15	10	0	0	25	
Conference attendance	Conference Attendance (Four days)	2	12	8	0	0	20	
	Conference Attendance (Half day)	2	1.5	1	0	0	2.5	30
Conference attendance	Conference Attendance (One day)	2	3	2	0	0	5	30
	Conference Attendance (Three days)	2	9	6	0	0	15	
	Conference Attendance (Two days)	2	6	4	0	0	10	
	Basic IT/Software/Programming course	1	1	0	0	0	1	30
	CILT	2	0	15	0	15	30	30
	Core research knowledge or methods course							
	(e.g. LTCC, IALS courses, masters lectures)	1	1	0	0	0	1	120
	Ethics/Research Integrity/Good Clinical Practice	1	0	0	1	0	1	30
	Funding training	1	0	0	1	0	1	20
Course/event/	Health and Safety	1	0	0	1	0	1	10
seminar attendance	Intellectual Property training	1	0	0	1	0	1	20
	Language course (NOT English courses)	1	0.5	0.5	0	0	1	30
	Other Personal Effectiveness training	1	0	1	0	0	1	30
	Other Public Engagement/Impact training or development	1	0	0	0	1	1	20
	Other Teaching/demonstrating training	1	0	0.5	0	0.5	1	20
	Other career training or development	1	0	1	0	0	1	60
	PGCAP/PGCLTHE	2	0	30	0	30	60	60

Category	Туре	Class	Α	В	С	D	Total	Cap
	PhD Day attendance (School/Institute/Centre)	2	4	2	0	0	6	18
	Reading/Writing retreat (2 days)	2	0	4	2	2	8	0
	Reading/Writing retreat (half day)	2	0	1	0.5	0.5	2	0
	Reading/writing retreat (1 day)	2	0	2	1	1	4	0
Course/event/ seminar attendance	Research seminar/meeting attendance	1	0.5	0	0	0	0.5	60
(continued)	School/Institute Induction < or = 3 hours	2	0	1	1	1	3	9
	School/Institute Induction > 3 hours	2	0	2	2	2	6	9
	Statistics	1	1	0	0	0	1	30
	Students' Union training/event	2	0	0	1	1	2	20
	Writing/publishing/other dissemination training	1	0.5	0	0	0.5	1	60
	Ethical Approval (Home Office)	2	3	0	9	3	15	15
Ethical approval	Ethical Approval (NHS)	2	5	0	15	5	25	25
Etilicat approvat	Ethical Approval (standard, not fast-track)	2	3	0	9	3	15	15
	Ethical approval (Fast-track)	2	1	0	3	1	5	5
	Competitive Funding Application, internal to QM (e.g. PGRF/PGRIF)	2	0	0	2	1	3	6
	External funding application <£2,000	2	0	0	4	2	6	12
	External funding application >£10,000	2	0	0	9	4.5	13.5	27
Funding/ Intellectual Property application	External funding application £2,000 - £10,000	2	0	0	6	3	9	18
Troperty appareation	Intellectual Property Application	2	1	0	3	1	5	25
	Queen Mary Impact Fund - large project	2	0	0	9	4.5	13.5	27
	Queen Mary Impact Fund - small project	2	0	0	4	2	6	12
	Conference Presentation (Oral)	2	3	3	0	4	10	30
Giving presentations	Conference Presentation (Poster)	2	3	3	0	4	10	30
	Giving external seminar (>30mins)	2	3	3	0	4	10	30

Category	Туре	Class	Α	В	С	D	Total	Сар
	Internal Presentation (< or =30 mins)	2	1	1	0	2	4	12
<b>6</b> :-:	Internal Presentation (>30 mins)	2	4	2	0	2	8	24
Giving presentations (continued)	Journal Club/Reading Group/lab meeting Presentation	2	1	0	0	1	2	12
(continued)	Three Minute Thesis Heats	2	2	2	0	2	6	0
	Three Minute Thesis Heats and Finals	2	2	4	0	4	10	0
	Careers 1-2-1 session	2	0	1	0	0	1	6
	Educational Development TA Drop-in	2	0	0.5	0	0.5	1	6
Meeting/club/reading group attendance	Journal Club/Reading Group/lab meeting/mentoring group - attendance	1	0.5	0	0	0	0.5	30
group accentuance	Library services 1-1 session	2	1	0	0	0	1	30
	Representing School or Research Group at meeting or committee	1	0	0	0.5	0.5	1	24
Mentoring	Meeting with mentor (not supervisor)	1	0	0.5	0	0.5	1	30
Mentoring	Women in History Forum	1	0	0.5	0	0.5	1	20
	GradFest Committee member/Event organiser	2	0	6	6	6	18	18
	Organising 1 off seminar (with external speakers)	2	2	0	1	1	4	8
Organising events/	Organising Conference (with external speaker(s)) claim per day	2	2	0	2	2	6	24
seminars	Organising internal event/seminar without external speaker (claim per event)	2	0.5	0	0.5	0.5	1.5	18
	Organising weekly seminar series for a term (with external speaker(s))	2	6	0	6	6	18	36
Outreach/public engagement	Outreach/public engagement	1	0	0	0	1	1	60
	Mentoring/supervising of Project Student	2	2	1	0	2	5	20
Teaching	Running Field trips - field activities (claim per day)	2	3	2	0	2	7	28
	Running Field trips - preparation (logistics, risk assessment. Not Teaching) per day	2	1	2	4	0	7	14

Category	Туре	Class	A	В	С	D	Total	Сар
Teaching (continued)	Teaching/demonstrating/marking/preparation	1	0	0.5	0	0.5	1	30
Work placement/	QConsult placement	2	5	10	5	10	30	60
internship	Work/Research placement	1	0	0.5	0	0.5	1	30
	Conference proceedings	2	1	0	0	3	4	12
	Publication - review paper	2	1	0	0	3	4	12
	Refereed Publication (Book Review) revisions and acceptance	2	1	0	0	3	4	12
	Refereed Publication (Journal Paper, Book chapter, not abstract) acceptance	2	2	0	0	8	10	20
Written publications	Refereed Publication (Journal Paper, Book chapter, not abstract) submission	2	2	0	0	8	10	20
	Reviewing a conference abstract	2	0.5	0	0	0.5	1	20
	Reviewing a journal article	2	1	0.5	0	0.5	2	20
	Writing a Research Blog	2	1	0	0	3	4	12